



66HL4M-BDV

600-625 Watt

BIFACIAL MODULE WITH DUAL GLASS

N-type





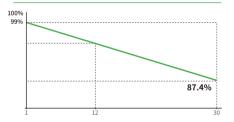
N-type Technology

N-type modules with Tunnel Oxide Passivating Contacts (TOPCon) technology offer lower LID/LeTID degradation and better low light performance.



HOT 2.0 Technology

N-type modules with JinkoSolar's HOT 2.0 technology offer better reliability and efficiency.



12 Year Product Warranty

30 Year Linear Power Warranty 1% First-year Degradation

0.4%
Annual Degradation
Over 30 Years



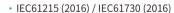
Dual-sided Power Generation

Dual-sided power generation gain increases with backside exposure to light, significantly reducing LCOE.



Mechanical Load Enhanced

Certified to withstand: 5400 Pa front side max static test load 2400 Pa rear side max static test load



- IEC61701 / IEC62716 / IEC60068 / IEC62804
- ISO9001:2015: Quality Management System
- ISO14001:2015: Environment Management System
- ISO45001:2018: Occupational health and safety management systems



SMBB Technology

Better light trapping and current collection to improve module power output and reliability.



Anti-PID Guarantee

Minimizes the chance of degradation caused by PID phenomena through optimization of cell production technology and material control.











JKM600-625N-66HL4M-BDV-F1-EN

66HL4M-BDV 600-625 Watt

Mechanical Characteristics

Cell Type	N-type Mono-crystalline		
No. of Cells	132 (66×2)		
Dimensions	2382×1134×30 mm		
Weight	32.4 kg		
Front Glass	2.0 mm, Anti-reflection Coating		
Back Glass	2.0 mm, Heat Strengthened Glass		
Frame	Anodized Aluminium Alloy		
Junction Box	IP68 Rated		
Protection Class	Class II		
IEC Fire Type	Class C		
Output Cables	4.0 mm ² (+): 400 mm , (-): 200 mm or Customized Length		

Packaging Configuration

Pallet Dimensions	2396×1110×1251 mm
Packing Detail	36 pcs/pallets, 72 pcs/stack,
(Two Pallets = One Stack)	720 pcs/ 40'HQ Container

Specifications (STC)

Maximum Power - Pmax [Wp]	600	605	610	615	620	625
Maximum Power Voltage - Vmp [V]	40.16	40.31	40.46	40.60	40.74	40.88
Maximum Power Current - Imp [A]	14.94	15.01	15.08	15.15	15.22	15.29
Open-circuit Voltage - Voc [V]	48.28	48.48	48.68	48.88	49.08	49.28
Short-circuit Current - Isc [A])	15.84	15.90	15.96	16.02	16.08	16.14
Module Efficiency STC [%]	22.21	22.40	22.58	22.77	22.95	23.14
Power Tolerance			0 ~ +	3 %		
Temperature Coefficients of Pmax			-0.29 %	%/°C		
Temperature Coefficients of Voc	-0.25 %/°C					
Temperature Coefficients of Isc	0.045 %/°C					

STC: Irradiance 1000W/m², Cell Temperature 25°C, AM = 1.5

Specifications (NOCT)

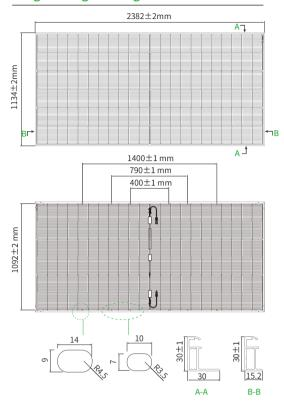
Maximum Power - Pmax [Wp]	453	457	461	464	468	472
Maximum Power Voltage - Vmp [V]	37.60	37.76	37.92	38.10	38.25	38.44
Maximum Power Current - Imp [A]	12.05	12.10	12.15	12.19	12.24	12.28
Open-circuit Voltage - Voc [V]	45.86	46.05	46.24	46.43	46.62	46.81
Short-circuit Current - Isc [A]	12.79	12.83	12.88	12.93	12.98	13.03

NOCT: Irradiance 800W/ m^2 , Ambient Temperature 20°C, AM = 1.5, Wind Speed 1m/s

Application Conditions

Operating Temperature	-40 °C ~ +85 °C
Maximum System Voltage	1500 VDC (IEC)
Maximum Series Fuse Rating	35 A
Nominal Operating Cell Temperature - NOCT	45±2℃
Refer. Bifacial Factor	80±5%

Engineering Drawings



Note: For specific dimensions and tolerance ranges, please refer to the corresponding module drawings.

Electrical Performance

